



Generating Fast Sparse Matrix Vector Multiplication from a High Level Generic Functional IR

Federico Pizzuti
The University of Edinburgh
Edinburgh, Scotland, United Kingdom
federico.pizzuti@ed.ac.uk

Michel Steuwer University of Glasgow Glasgow, Scotland, United Kingdom michel.steuwer@glasgow.ac.uk Christophe Dubach
The University of Edinburgh
Edinburgh, Scotland, United Kingdom
christophe.dubach@ed.ac.uk

Abstract

Usage of high-level intermediate representations promises the generation of fast code from a high-level description, improving the productivity of developers while achieving the performance traditionally only reached with low-level programming approaches.

High-level IRs come in two flavors: 1) domain-specific IRs designed only for a specific application area; or 2) generic high-level IRs that can be used to generate high-performance code across many domains. Developing generic IRs is more challenging but offers the advantage of reusing a common compiler infrastructure across various applications.

In this paper, we extend a generic high-level IR to enable efficient computation with sparse data structures. Crucially, we encode sparse representation using reusable dense building blocks already present in the high-level IR. We use a form of dependent types to model sparse matrices in CSR format by expressing the relationship between multiple dense arrays explicitly separately storing the length of rows, the column indices, and the non-zero values of the matrix.

We achieve high-performance compared to sparse low-level library code using our extended generic high-level code generator. On an Nvidia GPU, we outperform the highly tuned Nvidia cuSparse implementation of SpMV (Sparsematrix vector multiplication) multiplication across 28 sparse matrices of varying sparsity on average by $1.7\times$.

 \bullet Software and its engineering \to Parallel programming languages; Compilers.

Sparse Matrix, Code Generation, Dependent Types

Permission to make digital or hard copies of all or part of this work for personal or classroom use is granted without fee provided that copies are not made or distributed for profit or commercial advantage and that copies bear this notice and the full citation on the first page. Copyrights for components of this work owned by others than the author(s) must be honored. Abstracting with credit is permitted. To copy otherwise, or republish, to post on servers or to redistribute to lists, requires prior specific permission and/or a fee. Request permissions from permissions@acm.org. CC '20, February 22–23, 2020, San Diego, CA, USA

@ 2020 Copyright held by the owner/author(s). Publication rights licensed to ACM.

ACM ISBN 978-1-4503-7120-9/20/02...\$15.00 https://doi.org/10.1145/3377555.3377896

ACM Reference Format:

Federico Pizzuti, Michel Steuwer, and Christophe Dubach. 2020. Generating Fast Sparse Matrix Vector Multiplication from a High Level Generic Functional IR. In *Proceedings of the 29th International Conference on Compiler Construction (CC '20), February 22–23, 2020, San Diego, CA, USA*. ACM, New York, NY, USA, 13 pages. https://doi.org/10.1145/3377555.3377896

1 Introduction

Achieving high performance on modern parallel hardware is a challenging task even for experienced programmers. The trend towards specialized hardware fulled by the end of Moore's law makes this even more challenging: Programmers in low-level languages are now required to develop specially optimized solutions for each new hardware target. It is costly and not always feasible to manually develop optimized solutions for new hardware targets. High-level IRs attempt to address this challenge. They allow the generation of fast code from a high-level platform-independent program description. They can target a wide variety of hardware, such as multi-core CPUs, GPUs and FPGAs, This approach has been pioneered by projects such as Delite [21], Halide [17], LIFT [19, 20], AnyDSL [13], or more recently in the domain of machine learning XLA [10] and TWM [5].

Many high-level IRs are domain specific focusing on a single application domain and exploit domain knowledge embedded in the high-level programming abstractions generating optimized code. Examples of these are Halide [17] for image processing and the tensor algebra compiler TACO [12] for sparse tensor and linear algebra applications. These code generators develop their own intermediate representation geared towards the specific domain, such as *iteration graphs* used as an intermediate representation by TACO to express sparse tensor computations.

Developing specialized tools and infrastructure requires significant effort for each new domain as reuse is severely limited. Therefore, several projects attempt to simplify the development of domain-specific compilers themselves by providing a reusable high-level IR that is reused across many domains. Delite [21] pioneered this approach together with more recent projects such as Lift [19, 20] and AnyDSL [13]. Delite and Lift provide universal parallel patterns as building blocks to describe computations.

High-level IRs have to date mostly been used for fast computations over dense data structures, such as higher dimensional arrays known as *tensors*. While many essential applications operate on dense data, there are many others – such as graph algorithms – that naturally operate on sparse data. Furthermore, in some domains such as deep learning, there is a push towards greater efficiency by investigating sparse data representations. There is clearly a need to develop a high-level IR for efficient computations on sparse data. While TACO has demonstrated that this is possible using a custom-designed domain-specific IR, we are interested in exploring the extension of an existing generic high-level IR to for the generation of efficient code for computations on sparse data.

In this paper, we show that it is possible to extend a Liftlike pattern-based high-level IR for the generation of efficient code computing on sparse data structures. We reuse the existing design and implementation to keep the extension small, allowing us to take advantage of the existing infrastructure as much as possible. Our approach follows the observation that in low-level programming, programmers are explicitly encoding sparse data structures in memory buffers storing dense data. Crucially, sparse matrix formats such as compressed sparse row (CSR) represent a single sparse matrix in multiple memory buffers that relate to each other: the length of rows and column indices stored in two dense arrays enables to index the values that are stored in a third array. We express these relationships in the types of our patternbased functional intermediate representation. For this, we use a limited form of dependent typing, a typing discipline where types are allowed to depend on runtime values - in our case the length of arrays is allowed to be represented by elements of a different array. This work builds upon prior work [16] that has used dependent typing in a high-level IR to representing irregularly shaped data structures such as triangular matrices. This papers significantly extends the use of dependent types to express relationships between multiple data structures, enabling the representation of sparse data structures such as sparse matrices in CSR format.

Our experimental results demonstrate that the proposed minor extension of the generic high-level IR enables the generation of efficient code for sparse matrix vector multiplication on an Nvidia GPU across 28 sparse matrices of varying sparsity.

In summary, this paper makes the following contributions:

- We describe sparse matrix data types with a limited form of dependent types allowing to express computations with existing parallel patterns;
- we describe our compiler implementation generating efficient OpenCL code for sparse matrix computations;
- we present a detailed performance evaluation demonstrating the competitive performance of the code generated form our high-level IR when compared to optimized low-level library code.

 $\begin{array}{lll} \textit{map} & : & (T \rightarrow U) \rightarrow [T]_N \rightarrow [U]_N \\ \textit{reduce} & : & (T \rightarrow T \rightarrow T) \rightarrow T \rightarrow [T]_N \rightarrow T \\ \textit{zip} & : & [T]_N \rightarrow [U]_N \rightarrow [(T,U)]_N \\ \textit{split} & : & N \rightarrow [T]_{N \cdot M} \rightarrow [[T]_N]_M \\ \textit{join} & : & [[T]_N]_M \rightarrow [T]_{N \cdot M} \end{array}$

Figure 1. Data parallel patterns

2 Pattern-Based High-Level Code Generation

Parallel patterns, aka algorithmic skeletons [8], capture computational patterns for which an efficient parallel implementation over container data types exists. A small set of generic parallel patterns has proven to be sufficient as a flexible and powerful way to represent data parallel computations. Patterns such as *map* and *reduce* are nowadays common vocabulary for describing applications at a high level. These patterns have been used as the foundation for pattern-based high-level IRs such as Delite [21] and Lift [19, 20].

Figure 1 shows the small set of data parallel patterns that is sufficient to express a large class of algorithms across multiple domains, as demonstrated by Lift.

Figure 2 shows the grammar of a small functional language that is suitable as a compiler intermediate representation and is close to the one used by Lift and described here [20]. The two crucial items for representing sparse matrices are highlighted in the figure.

Expressions in this language are variables, literals, capability for indexing in arrays and handling pairs. Function application is either written conventionally with parentheses or in reverse order using the pipe operator (:>>), finally expressions can be annotated with their data type.

Functions in this language can be a data parallel pattern, a function definition (also called a *lambda expression*), or a dependent function definition. A dependent function definition is written as $nFun(n \Rightarrow body)$ where the parameter n is a variable over natural numbers that can appear in the *type* of body or one of its sub expressions.

Data types are either scalar, pair or array types. Array types are written as $[T]_N$ where T is an arbitrary data type and N is a natural number representing the length of the array. Note that arrays can be nested to represent arbitrarily deep nested data structures. For supporting computations over sparse matrices we add position dependent array types that allow the data type of elements to depend on the position in the array. These will be described in more detail in section 3.1.

Natural numbers describe the length of arrays and are algebraic formulas consisting of variables, literals and computations over them, including common arithmetic operations

```
\langle expr \rangle ::= x
                                                                           variables
        | 0
                                                                               literals
        \mid x \otimes \langle expr \rangle
                                                          indexing into arrays
        |\langle (expr\rangle, \langle expr\rangle)|
                                                               pair construction
        |\langle expr \rangle.1 | \langle expr \rangle.2
                                                                   pair projection
        |\langle function\rangle(\langle expr\rangle)|
                                                         function application
        |\langle expr\rangle :>> \langle function\rangle
                                                     reverse fun. application
        |\langle expr \rangle : \langle datatype \rangle
                                                               type annotations
\(\langle function \rangle ::= map \ reduce
        | zip | split | join
                                                        data parallel patterns
        | fun(x \Rightarrow \langle expr \rangle)
                                                            lambda expression
        | nfun(n \Rightarrow \langle expr \rangle)
                                                    dependent lambda expr.
⟨datatype⟩ ::= float | int
                                                                       scalar types
        | (\langle datatype \rangle, \langle datatype \rangle)
                                                                           pair type
        | [\langle datatype \rangle]_{\langle nat \rangle}
                                                                         array type
           [i \mapsto \langle datatype \rangle]_{\langle nat \rangle}
                                                     position dep. array type
\langle nat \rangle ::= n \mid i
                                                                           variables
                                                                               literals
        |\langle nat \rangle + \langle nat \rangle |\langle nat \rangle \cdot \langle nat \rangle arithmetic ops.
          \sum_{i=\langle nat \rangle}^{\langle nat \rangle} \langle nat \rangle
                                                                        summation
        |\langle bool \rangle|? \langle nat \rangle: \langle nat \rangle
                                                               ternary operator
             toNat(\langle expr \rangle)
                                               expressions at the type level
```

Figure 2. Grammar for a data parallel function language

such as addition and multiplication. Notable is the summation operator, that allows to express formulas such as $\Sigma_{i=0}^n i$. The ternary operator ? allows to express if-then-else style conditional arithmetic expressions. Boolean expressions are standard and not shown for brevity. In this paper, we add the **toNat** construct allowing to embed expressions – such as indexing into an array – at the type level. These will be described in more detail in section 3.3.

Using this language we represent computations such as the dense matrix vector multiplication as shown in Listing 1. Here the *map* primitive is used to compute the dot product between each row of the matrix mat with the input vector xs. The dot product itself is expressed in line 4 using the *zip*, *map*, and *reduce* primitives.

Listing 1. Dense matrix vector multiplication

The Lift project has shown how this high-level program can be transformed into high-performance code on a series of hardware architectures by exploring optimization and implementation choices expressed as rewrite rules. We are keen to make us of these existing ideas and infrastructure and, therefore, aim for reusing the same computational patterns when expression computations over sparse matrices. In this paper, we propose to use two extensions to the standard pattern-based functional language for representing sparse matrices. The two additional constructs are: position dependent array types and **toNat** for embedding expressions at the type level. We discuss these extensions in the next section.

3 Representing sparse data

There are many possible approaches for representing sparse data structures at a high-level. TACO [6] proposed the use of a specific abstraction for specifying sparse array formats. This domain-specific representation allows the representation of many different formats, but requires a matching domain-specific code generator. Mixing and integrating such specialized representations with generic representations is not obvious hindering the development of holistic code generators that allow to optimize entire applications or that enable the smooth transition from dense to sparse code.

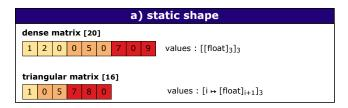
Generic high-level code generators have to stick to generic data representations. In some high performance code generators, such as Accelerate [15], runtime information is injected in the data structure directly to model irregularity [7]. While this approach is very flexible, it introduces runtime computation that could be avoided, and it limits somewhat the range of possible sparse formats expressed.

In this paper, we advocate an approach to represent sparse matrix formats using position dependent array types [16] and by using certain runtime values at the type level using the *toNat* construct. We will show how these two additions are sufficient to express popular sparse matrix formats.

3.1 Position Dependent Array Types

Traditionally, array type requires all elements to be homogeneous — they are all of the same type. This important property guarantees that it is always possible to find the address in memory of any element using the index of the element and the element size, which is constant. When the length of the array is part of the type, as presented in section 2, this restricts nested arrays to regularly shaped tensors. Often this is overly restrictive, but high-level code generators, like Lift, rely on the encoding of the length of arrays in the type for generating efficient code.

Prior work [16] introduced the notion of *position dependent array types* that are a generalization of traditional array



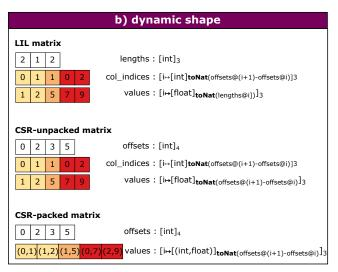


Figure 3. Layout and data types for representing matrices.

types allowing a limited degree of heterogeneity. More precisely, the type of the elements is allowed to depend on their position within the array itself. We write these arrays as:

$$[i \mapsto T]_N$$

where N is a natural number denoting the length of the array, i is a natural number variable ranging from 0 up to N-1, representing the indices. Finally, T is a data type that might contain i. As the only type containing natural numbers is the array type representing the length of arrays, a form of homogeneity is still maintained – one can not store elements of different scalar types, such as ints and floats, in the same array. This means that a *position dependent array* is still implemented efficiently with a flat memory representation.

3.2 Statically-Shaped Matrix Representation

Position dependent arrays encode arbitrary statically shaped data structures. Figure 3-a, shows an example of two statically shaped matrices. The first is a 3×3 matrix with a flat representation in memory and its type on the right.

As shown in prior work [16], it is possible to define more interesting matrix shape using position-dependent array types. A lower triangular matrix can be represented using this abstraction easily as shown in the example, where the lengths of the inner array is a function of its position (*e.g.*, first row has 1 element, the second has 2, and so on).

3.3 Expressions as Types: toNat

Position dependent arrays are not sufficient to implement sparse data structures since their shape depends on a runtime values. To express this dependence we extend the natural number part of our language with a new construct we call toNat. This constructs wraps an expression of type int, and represents the results of evaluating that expression at runtime. Using toNat, it is now possible to express an array whose length is not statically determined at compile time, but instead is read from another array by indexing into it.

3.4 Sparse Matrix Formats

Sparse matrix formats are encoded explicitly by explaining how a sparse matrix is stored in usually multiple flat memory buffers. Often one array contains the non-zero elements of the matrix, supported by a number of additional arrays of metadata, specifying the data structure's logical layout and access patterns. In a lower-level language, these details are manually specified by the programmer explicitly in the code, impacting every computation involving the sparse matrix.

With the introduction of toNat, we have all the necessary components to describe the relationships between these multiple low-level arrays representing the sparse matrix in the types of our high-level programming language. By doing so, we define the sparse matrix concisely and locally and use the regular patterns and abstractions transparently through the rest of the code. We will now explore how the LIL (List of Lists) and CSR (Compressed sparse row) formats for sparse matrices are encoded at the type level, shown in Figure 3-b.

LIL Matrix Format

The LIL format uses 3 arrays: one for each row's length, one for column indices of non-zero elements and one for values.

As shown in Figure 3-b, the type of the values array is position-dependent and dynamic. The length of each inner array depends not only on the position, but also on the data in the length array storing the length of each row.

CSR-Unpacked Matrix Format

Matrices in the CSR-unpacked format use 3 arrays [18]: an offsets array pointing to the start of each row, one containing the column index of each non-zero element and one for the values. The type of values contains the computation of the length of each row by subtracting two successive offsets. This format is usually preferred over LIL, as the start of each row in memory is immediately accessible, which is useful when parallelism is introduced since each thread knows its rows offset. For LIL, inferring the start of a row involves computing the sums of all the previous rows lengths. Section 5.2 introduces an optimisation for reducing this overhead.

CSR-Packed Matrix Format

The last format we are discussing is CSR-packed, a variant of the previous one. Instead of using two distinct arrays to store the indices and values, these are fused into a single array. The rational for this format is that the values and indices are often accessed together, therefore, storing them contiguously improves locality. As will see in the next section, packing column indices with values simplify the high-level implementation of many programs. Secondly, it has a positive impact on performance, as demonstrated in section 6.4

3.5 Summary

We have seen in this section how different matrix layouts can be represented using our type system and abstractions. We allow nested array element types to depend on their position in the outer array. We combine this with the capability to allow expressions computing integer values to represent the length of arrays at the type level. These two additions enable the representation of sparse matrix formats. The next section shows how sparse-matrix multiplication is implemented using these different data layouts.

4 Sparse Matrix Vector Product

In section 3, we showed how we could leverage the type system to represent matrix formats. In this section, we show how to express computations over these matrices.

We consider the case of matrix vector product, one of the most common operations for sparse matrices. We shall first see how to implement this for dense matrices, and then explore what changes are needed to use sparse matrices.

Dense Matrix Vector Product

Listing 2 contains the code for dense matrix-vector multiplication. The *map* primitive is used to compute the dot product between each row of matrix with the vector xs. The dot product itself is expressed in line 4 using the *zip*, *map*, and *reduce* primitives.

Listing 2. Dense matrix vector multiplication

LIL Matrix Vector Product

Listing 3 shows the LIL sparse matrix vector product. The matrix parameter of the dense case has been split out in three parameters: row_length is the array with the length of each row, and col_indices is the array of column indices.

```
nFun(n => nFun(m =>
   fun(row\_length:[int]_n =>
2
    fun(col_indices:[i \mapsto [int]_{toNat(lengths@i)}]_n =>
3
    fun(values:[i \mapsto [float]_{toNat(lengths@i)}]_n =
4
    fun(xs:[float]_m =>
5
6
    zip(col_indices, values) :>>
7
     map(fun(rowPair =>
     zip(rowPair.1, rowPair.2) :>>
8
      map(fun(x=>x.2*(xs@x.1))) :>> reduce(+, 0))))))))
```

Listing 3. SpMV implementation for LIL matrix

The core of the program is similar to the dense case of listing 2, with two critical changes. First, and additional top-level zip, used to iterate in lockstep over the rows of both the values and the index array. Secondly, we no longer use a zip to pair matrix and vector elements for the multiplication. Instead, we rely on pairing together row index and value and use the row index to access the correct vector elements.

CSR-Unpacked Matrix Vector Product

The code for the unpacked CSR format is identical to that of the LIL format, except for the definition of the values array, which uses a different size formula that is shown in listing 4. We also renamed row_length to offset for clarity.

```
values: [i \mapsto [float]_{toNat(offset@(i+1)-offset@i}]_n
```

Listing 4. SpMV implementation for CSR-unpacked matrix

CSR-Packed Matrix Vector Product

In section 3.4 we mentioned an alternative to storing column indices in a separate array, using a *structure of arrays to array of structures* transformation to pack the column index and the value together. We mentioned that this transformation has benefits both for performance and program clarity.

Listing 5 shows the code for the CSR format with this transformation applied. As we can see, the code is much simpler, not only due to the removal of the additional col_indices array, but also of the applications to *zip*, as column index and value are already associated.

Listing 5. SpMV implementation for CSR-packed matrix

5 Code Generation

In a high-level code generator, operations over data structures are expressed with algorithmic patterns such as *map* and *reduce*. These operations abstract away aspects of a low-level implementation, including iteration, parallelism

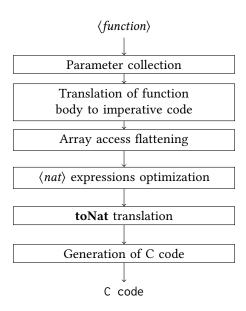


Figure 4. Steps for compiling programs with computations over sparse matrices.

and data structure access, and use the type information of the data they operate upon to generate the necessary implementation. In section 3, we showed how to represent the format of sparse matrices by encoding the relationship between multiple arrays in their types. In this section, we present the transformation from a functional expression to C code.

5.1 Compilation Process

To illustrate the compilation steps necessary to implement our proposed method, we use a simple example: summing up every row of a sparse matrix encoded in the CSR format:

Listing 6. Sum of rows for CSR matrix

Figure 4 shows a diagram of the compilation steps. For simplicity, here we illustrate the compilation process using sequential C as our target. In reality, our implementation produces parallel OpenCL code.

Parameter Collection

The first construct the compiler sees is the dependent function defining the arithmetic variable N

```
nFun(n=>...)
```

No code is generated: the compiler simply records that the following expression is parametric in this variable. If this expression is at the top-level of the program, then this information will also be used to generate an input parameter **int** n for the resulting kernel. Next, the compiler sees:

```
fun(offset:[int]_{n+1} \Rightarrow \ldots)
```

Then, another lambda definition is encountered

```
fun(values:[[float]_{toNat(dict@(i+1)-dict@i)}]_n =>...)
```

Similarly to the prior lambda, the information is recorded in the scope's environment. The array values contains a *toNat* node in its size, indicating it is a sparse matrix. As this is considered as an ordinary symbolic expression, the compiler treats it no differently that any other array.

Translation of Function Body to Imperative Code

Finally, we arrive at the function's body:

```
values :>> map(reduce(+, \underline{0})
```

The first transformation performed is to translate this functional expression into an abstract imperative language.

```
for i in 0...n
float accum = 0.0f
for j in 0...toNat(offset@(i+1)-offset@i)
accum += (matrix@i)@j
output@i = accum;
```

We replace the *map* and *reduce* patterns with a **for** loop and explicit array accesses. Additional memory buffers implied in the functional expressions are generated. Multiple methodologies exist for this transformation, e. g. [2, 20].

Array Access Flattening

At this point, the abstract language still supports the notion of nested arrays. In the next step, all array accesses are flattened. Using the typing information, the compiler can generate the appropriate symbolic formula for flattening chains of accesses. In our case, we are accessing the two dimensional dependent array values at indices (i, j). The resulting flattened access formula is thus

$$\left(\sum_{i=0}^{N-1} \text{toNat(offset@(i+1)-offset@i))} + j\right)$$

Notice that the summation is necessary due to the usage of a dependent array: as every element has different size, we cannot simply multiply the index by the inner dimension as is the case for homogeneous arrays.

(nat) Expressions Optimization

We now have an imperative program that is not too far from our C target. The last step necessary is to translate the various algebraic formulas, that currently contain constructs such as toNat and the Σ , into an imperative implementation.

Translate Σ For Σ we adopt one of three strategies:

- Naively implement it as a sequential for loop. This solution has very poor performance: it would imply computing a prefix sum for every array access.
- If possible, use algebraic properties of ∑ to express it in an equivalent closed form formula.
- Offload the responsibility to compute the prefix sum to the host code, memorizing the result into a temporary array, and replacing ∑ with lookups.

For our running example, we can rely on properties of the lookup function to eliminate the Σ . We will explore the case of memorization on the host in section 5.2.

Closed Form of \sum In order to simplify the index access formula, we notice that the toNat(offset@(i+1)-offset@i), being a lookup into a array of offsets as specified by the CSR format, can never be a negative number. We notice that for any such never-negative function f, we have that

$$\sum_{i=a}^{j} f(i+1) - f(i) = f(j+1) - f(c)$$

The compiler uses this rule, matching f(i+1) to offset@(i+1) and f(i) to offset@i, to replace the summation with the closed form formula toNat(offset@(i+1)-offset@0).

Additional (nat) Expression Optimizations Using knowledge about the CSR algorithm, we could further optimize the generated code removing the access to offset@0, as it is always known to be 0. To enable this additional optimization, we do not rely on an ad-hoc method. Instead, we can further refine the expression of the values array to be

```
values:[[float]toNat(offset@(i+1)) - i == 0 ? 0 : toNat(offset@i)]_n
```

In this more advanced version, we split the index computation in two different calls to toNat, and guard the second call with the conditional operation if i == 0 ? 0 : toNat(offset@i). As our symbolic algebra engine can reasoning with conditional branches when this expression is matched to f(0), constant propagation evaluates the whole branch to a constant 0, thus reducing the whole offset computation to a single lookup.

toNat Translation

Having removed Σ terms, the last step is the translation of toNat nodes into imperative code. This process is relatively straightforward: because of scoping rules, we know by construction that all information necessary is already in scope. We then recursively start the code generation process for the expression embedded in the toNat node and inline the results.

Generation of C Code

Having removed all remaining level abstractions, the resulting C code can be trivially generated

```
for(int i=0;i<n;i++) {
    float accum = 0.0f
    for(int j=0;j<offset[i+1]-offset[i];j++) {
        accum += values[offset[i+1]+j] }
    output[i] = accum; }</pre>
```

5.2 Precomputation of \sum formulas

In the previous section we have shown one possible strategy for removing Σ from arithmetic formulas by symbolic simplification. In general, however, this is not possible. Consider for example the case of a sparse matrix in LIL format:

```
values: [i=>[float]_{toNat(lengths@i)}]_n
```

Accessing this array at index (i, j) is expressed as:

$$(\sum_{0}^{i-1} \mathbf{toNat}(lengths@i)) + j$$

Unlike for the CSR case, there is no closed form formula for this summation, the \sum cannot be simplified away . We previously mentioned the possibility of implementing \sum with a sequential for loop. Such an implementation is very inefficient when implemented naively, leading to much redundant computation in every array access computation.

An alternative implementation is to compute all values of the \sum^i in a single pass and cache the results. Then, every instance of $\sum_0^j e_j$ is replaced by a lookup into the generated data structure at index j. As a further optimization, as our work is in the context of the generation of GPU kernels, we move the computation from the GPU to the host side, where it can be efficiently computed once, and then is passed onto the GPU as an additional parameter.

Host Side Computation The computation of the concrete values for each memorized expression happens on the host runtime, before the GPU kernel is launched. At that time, the host runtime has access to all kernel arguments, and thus can derive the exact iteration spaces and values of every index in the program. In our implementation, these arrays are computed by interpreting the algebraic formula, including the programs used to compute runtime arithmetic values.

Automatic Derivation of CSR from LIL The precomputation of \sum formulas is a generic mechanism, that is not specific to sparsity. We apply this generic technique in the context of sparsity to automatically derive the CSR formats from the LIL format. Generally, it is easier to work in the LIL format, that directly captures the intuition of sparse matrix formats that the length of rows is computed by a function l: $[i=>[T]_{l(i)}]_N$. Where l looks up the length in some helper data structure. Accesses to matrix at index (i,j) would then yield the arithmetic formula

$$(\sum_{k=0}^{i-1} l(k)) + j$$

There is no simplification rule for this general formula. Instead, we precompute the prefix sum of l(i) for $i \in [0; N]$, that is, for all possible values that the sum could take in our program. As it turns out, the resulting metadata is the same as the array of offsets that the CSR format expects.

5.3 Summary

This section has described the compilation from a functional expression to C code. We discussed optimizations for generating efficient code by simplifying or precomputing algebraic formulas. Next, we will evaluate our approach on 28 matrices using the sparse matrix vector product as our case study.

6 Evaluation

In this section we evaluate our approach using SpMV (Sparse-matrix vector multiplication). We first investigate the effect of different optimizations discussed in section 5 and different matrix formats. Then, we compare the performance of the generated code against Nvidia's cuSparse library.

6.1 Experimental Setup

We conducted an experimental evaluation using single precision floats on a GeForce GTX TITAN X with CUDA version 10.0, driver version 375.66. All runtimes are the median of 100 executions. Measurements are reported using the OpenCL and CUDA profiling APIs. We ignore data transfer times since we focus on measuring the quality of the generated kernel code. We used 28 sparse matrices obtained from the SuiteSparse Matrix Collection [1] that cover a range of density and sizes, as detailed in table 1.

6.2 Closed Form of Σ

Section 5.1 discussed the challenges faced while generating code for symbolic expressions containing Σ terms. We noticed that the naive implementation of generating a sequential for-loop for each such term had prohibitive performance costs, and have highlighted the need for optimising the calculation of Σ terms. Figure 5 shows the speedup for using algebraic simplification to replace the Σ with a closed form expression for CSR SpMV. The speedup correlates with matrix size, as the more rows, the more Σ iterations need be computed. The high speedup obtained demonstrates that the for-loop strategy is not viable in practice.

6.3 LIL vs CSR

Section 3 demonstrated how the LIL and CSR formats can be represented using our technique. Figure 7 shows the relative performance of the version compared with LIL.

Without the Σ precomputation from section 5.2, the LIL version has abysmal performance. Using this optimisation the performance characteristics of LIL becomes much closer to CSR. While CSR uses the array of offsets for both loop iteration and indexing, the optimised LIL version uses the

Soc-sign-bitcoin-alpha SNAP 3.7K 24M	Matrix Name	Group	Rows	Non-zero
Goodwin_030 Goodwin 10K 312K TSOPF_FS_b300_c1 TSOPF 29K 4.4M GaAsH6 PARSEC 61K 3M gupta2 Gupta 62K 4.2M mip1 Andrianov 66K 10M soc-Slashdot0902 SNAP 5K 948K pkustk12 Chen 94K 7.5M torso1 Norris 116K 8.5M				entries
Goodwin_030 Goodwin 10K 312K TSOPF_FS_b300_c1 TSOPF 29K 4.4M GaAsH6 PARSEC 61K 3M gupta2 Gupta 62K 4.2M mip1 Andrianov 66K 10M soc-Slashdot0902 SNAP 5K 948K pkustk12 Chen 94K 7.5M torso1 Norris 116K 8.5M	soc-sign-bitcoin-alpha	SNAP	3.7K	24M
GaAsH6 PARSEC 61K 3M gupta2 Gupta 62K 4.2M mip1 Andrianov 66K 10M soc-Slashdot0902 SNAP 5K 948K pkustk12 Chen 94K 7.5M torso1 Norris 116K 8.5M	Goodwin_030	Goodwin	10K	312K
gupta2 Gupta 62K 4.2M mip1 Andrianov 66K 10M soc-Slashdot0902 SNAP 5K 948K pkustk12 Chen 94K 7.5M torso1 Norris 116K 8.5M	TSOPF_FS_b300_c1	TSOPF	29K	4.4M
mip1 Andrianov 66K 10M soc-Slashdot0902 SNAP 5K 948K pkustk12 Chen 94K 7.5M torso1 Norris 116K 8.5M	GaAsH6	PARSEC	61K	3M
soc-Slashdot0902 SNAP 5K 948K pkustk12 Chen 94K 7.5M torso1 Norris 116K 8.5M	gupta2	Gupta	62K	4.2M
pkustk12 Chen 94K 7.5M torso1 Norris 116K 8.5M	mip1	Andrianov	66K	10M
torso1 Norris 116K 8.5M	soc-Slashdot0902	SNAP	5K	948K
110112 11011	pkustk12	Chen	94K	7.5M
kron g500-logn17 DIMACS10 131K 10M	torso1	Norris	116K	8.5M
Kion_good-logiii/ DiMACSIO 131K 10M	kron_g500-logn17	DIMACS10	131K	10M
engine TKK 143K 4.7M	engine	TKK	143K	4.7M
Dubcova3 UTEP 146K 3.6M	Dubcova3	UTEP	146K	3.6M
gearbox Rothberg 153K 9M	gearbox	Rothberg	153K	9M
SiO2 PARSEC 155K 11M	SiO2	PARSEC	155K	11M
Goodwin_127 Goodwin 178K 5.7M	Goodwin_127	Goodwin	178K	5.7M
shipsec5 DNVS 179K 4.5M	shipsec5	DNVS	179K	4.5M
kron_g50-logn18 DIMACS10 262K 21M	kron_g50-logn18	DIMACS10	262K	21M
web-Stanford SNAP 281K 2.3M	web-Stanford	SNAP	281K	2.3M
amazon0505 SNAP 410K 3.3 M	amazon0505	SNAP	410K	3.3 M
kim2 Kim 456K 11M	kim2	Kim	456K	11M
rajat30 Rajat 643K 6.1M	rajat30	Rajat	643K	6.1M
web-Google SNAP 916K 5.1M	web-Google	SNAP	916K	5.1M
NACA0015 DIMACS10 1M 6.2M	NACA0015	DIMACS10	1M	6.2M
com-Youtube SNAP 1.1M 2.9M	com-Youtube	SNAP	1.1M	2.9M
wikipedia-20051105 Gleich 1.6M 19M	wikipedia-20051105	Gleich	1.6M	19M
wiki-Talk SNAP 2.3M 5M	wiki-Talk	SNAP	2.3M	5M
FullChip Freescale 2.9M 26M	FullChip	Freescale	2.9M	26M
Freescale 2.9M 14M	Freescale2	Freescale	2.9M	14M
Freescale 3.4M 17M	Freescale1	Freescale	3.4M	17M

Table 1. Matrix benchmarks

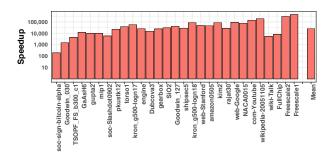


Figure 5. Speedup of CSR SpMV with closed form of \sum optimisation vs a version where the for loops are generated

array of lengths for the former and the precomputed metadata for the latter. This differences in implementation are responsible for the still measurable differences in runtime.

6.4 Packing Column Indices

Section 3.4 we discussed two approaches to dealing with column indices in CSR formats: to explicitly handling of

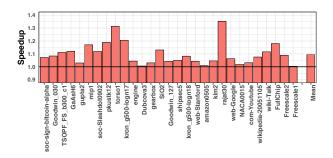


Figure 6. Effect of packing column indices in CSR matrix

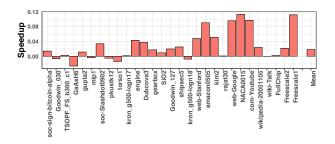


Figure 7. Speedup of CSR compared to LIL

them in terms of an additional metadata array as commonly done in most low-level implementations, or to pack them together with their referent values in the element array. This latter approach may result in simpler code.

Figure 6 show the speedup of CSR-packed formats against an CSR-unpacked baseline. The packed representation leads to a speedup of up to 1.35×. By storing the index and the value next to each other in memory, we increase cache utilization. Moreover, by accessing a single array, we reduce the number of index computations generated, which in programs may impose a measurable runtime cost.

6.5 Comparison with cuSparse

Finally, we are interested in the quality of the generated kernels. We compare our SpMV implementation to the one provided by cuSparse (CUDA sparse matrix library), NVidia's proprietary library for sparse computation on GPUs (Graphics processing units). To have a fair comparison, our version will an implementation of CSR-unpacked, rather the higher performing CSR-packed, as that is the format cuSparse uses.

Listing 7 shows the code of our implementation. This version is somewhat more complex than the code shown in section 4, as it is an optimized version for targeting GPUs. The primitives *mapWorkgroup* and *mapLocal* are used to explicitly parallelize the computation for OpenCL, each corresponding to levels of the OpenCL parallel hierarchy [20]. *split* and *join* distribute the work among work-items, and a two-stage reduction aggregates results.

Two parameters are configurable: the *number of rows per workgroup* and the *number of work-items per row*. Each determines slight variations in the generated code and, and

```
nFun(n \Rightarrow nFun(m \Rightarrow fun(offsets:[int]_{n+1} \Rightarrow
     fun(col_indices:[i \mapsto [int]_{toNat(offsets@(i+1)-offsets(i))}]_n =>
      \mathsf{fun}(\mathsf{values}:[\mathsf{i} \mapsto [\mathsf{float}]_{\mathsf{toNat}(\mathsf{offsets}@(\mathsf{i+1})-\mathsf{offsets}(\mathsf{i}))}]_n
3
     fun(xs:[float; m] =>
      zip(col_indices, values) :>> split(n) :>> mapWorkgroup(
5
6
        split(ROWS_PER_WKGP) :>> mapWorkgroup(fun(rows =>
           zip(rows.1, rows.2) :>>
7
8
           split(NUM_SPLITS) :>> transpose :>>
9
           mapLocal(map(fun(x=>x.2*(xs@x.1))) :>> reduce(+,0))
10
        :>> reduce(x => x.1 + x.2))) :>> join)
11
       :>>
12
      )))
13
     )))
```

Listing 7. Functional code for parallel CSR Spmv

the computation's scheduling. Since the benchmark matrices vary significantly in size and density, no single configuration is best performing across all of them. In the results below, we will refer to two notable configurations for each benchmark:

- *Per matrix best configuration* the configuration yielding the best speedup for a given benchmark. This configuration yields a 1.7× average speedup
- Overall single best configuration the configuration with the maximum average speedup across all benchmarks. This configuration yields a 1.21× average speedup

Figure 8 shows a comparison of the throughput for each benchmark matrix of both the *specific* and *general* configurations, together with the cuSparse implementation, together with the geometric mean over all benchmarks. As we can see from the throughput and speedup results, the generated kernels are competitive with cuSparse, often surpassing them, even while using the *general* configuration.

7 Future Work

Additional Matrix Formats

In this work, we have shown how to express LIL and CSR matrices. An important benefit of our approach however, is that it is relatively easy to describe more sparse matrix formats. For example, a BSR (Block Compressed Sparse Row) matrix with block size (b, k) can be expressed as:

```
[i \mapsto [[[float]_k]_b]_{toNat(blk\_offsets@(i+1)-blk\_offsets@i)}]_{blk\_n}
```

In the future, we hope to explore these and other formats, to fully take advantage of the versatility of the approach.

Automatic Generation of Sparse Implementation form Dense Source

Another possibility is the automatic generation of sparse matrix implementation from a dense matrix program. There are a number of schemes for the derivation of a sparse implementation from a high-level description, such as described in [9]. The high-level representation used throughout this paper could be a good fit for these techniques.

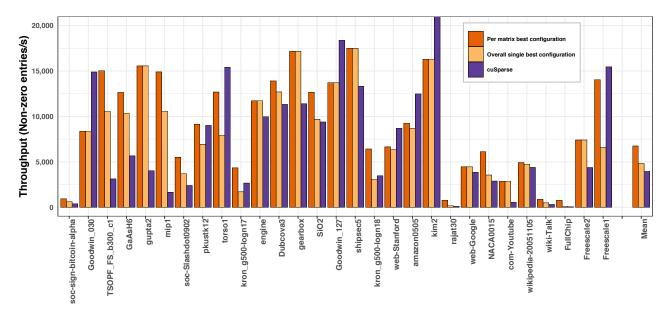


Figure 8. Comparison of the throughput of various configuration vs cuSparse, in input matrix elements read per second

8 Related Work

8.1 General Purpose High Level IRs

Languages such as Futhark [11], Halide [17], Accelerate [15] and Lift [19, 20] use higher-level IRs modeling abstract transformations, and rely on type system to generate fast implementations. While these have been shown to be competitive for algorithms over dense arrays, many of them lack a systematic way to deal with sparse data structures.

8.2 Streaming Irregular Arrays

Streaming irregular arrays [7] represent a solution for expressing sparse data structure in the high-level code generator Accelerate [15]. Similarly to our approach, it use typing information to model the shape of the sparse data structure, but is more reliant on runtime support.

8.3 Domains Specific High Level IRs

Domain specific compilers such as Halide [17] for image processing applications and the tensor algebra compiler TACO [12] have specialised IRs for representing sparse data. For instance, the TACO compiler has introduced a *format abstraction* for expressing sparse data [6] in a principled away. Their domain specific nature however limits applicability: by presenting a general solution, our work may be useful in a wider number of contexts.

8.4 Dependent Types

Dependently typed languages such as Epigram [14] and Idris [4], rely on their complex type systems to express sophisticated properties. Some of them, like Agda [3], are used for theorem proving. Dependent typing adds a significant complexity to a language, and compiling such languages into

efficient code is still an open area of research. Our solution takes inspiration from the techniques pioneered in this area in a controlled way that allows efficient code generation.

9 Conclusion

This paper presented a technique for the implementation of sparse matrix formats via the use of dependent types in a general purpose high-level IR. Generic IRs have focused on computation over dense arrays. Domain specific IRs have offered some solutions for expressing sparse matrix computation, but these are not reusable across application areas.

We have shown how to express sparse matrices in a generic way using the the concept of *position dependent arrays* together with *dependent typing*. We have demonstrated how to represent several commonly used sparse matrix formats using this system, and how this extension composes well with the existing algorithmic patterns model of computation.

We have detailed the compilation steps necessary to support our proposed additions, including a number of optimisations reliant on a symbolic algebra system.

We have evaluated our approach using SpMV and compared with NVidia's highly optimized cuSparse implementation. We demonstrate the performance is comparable, with an 1.7× average speedup over cuSparse. We also explore the effects of a number of optimizations proposed in this paper, such as measuring the effects of symbolic simplification and measuring the effect of index packing.

In the future, we would like to extend our exploration to more complex sparse matrix formats, and investigate the automatic derivation of sparse matrix programs from a higherlevel algorithmic description.

A Artifact Appendix

A.1 Abstract

This artifact contains the experimental setup for re-running the evaluation experiments for the Sparse Matrix Vector GPU implementation as presented in our paper, together with the reference cusparse implementation.

Evaluators should have access to a machine with an NVidia GPU, preferebly an GTX Titan X. They should use a Unix-like OS, (not Mac Os X). An installation of NVidia cuda version 10.0 is also necessary.

The intended goal is to compare the runtimes of a number of SpMV variations generated by our compiler against the cusparse reference implementation, on a number of datasets. We expect results in line to the numbers presented in the paper's evaluation section graphs. We include said numbers in a tabular form so as to simplify this step

A.2 Artifact check-list (meta-information)

- Algorithm: CSR and LIL Sparse Matrix Vector implemented on a GPU
- **Program:** DPIA compiler and custom tersting harness around cusparse
- Compilation: Relatively modern g++, scala compiler via sbt
- Transformations:
- Binary:
- Data set: A selection of matrices from SuiteSparse Matrix Collection
- Run-time environment: Unix-like, no Mac Os X
- Hardware: NVidia GeForce Titan X GPU
- Run-time state:
- Execution: Approximately 30 minutes
- Metrics: Runtimes
- Output: Log of runtimes for various configurations.
- **Experiments:** Driven by shell scripts
- How much disk space required (approximately)?: 20 GB
- How much time is needed to prepare workflow (approximately)?: 15 min
- How much time is needed to complete experiments (approximately)?: 15 min
- Publicly available?: No
- Code licenses (if publicly available)?:
- Data licenses (if publicly available)?:
- Workflow framework used?:
- Archived?:

https://datadryad.org/stash/share/nK2KORXwlJT8nk3ms7MOS_jSet8amipYb-4rzSflNis

A.3 Description

A.3.1 How delivered

The artifact can be downloaded from https://datadryad.org/stash/share/nK2KORXwIJT8nk3ms7MOS jSet8amipYb-4rzSflNis

A.3.2 Hardware dependencies

NVidia GPU. Preferably NVidia GeForce Titan X

The experiments consume a large amount of RAM. We recommend having at least 8GB of free working memory when starting.

A.3.3 Software dependencies

You will need the following:

- A Unix-like system (not Mac Os X, confirmed working on Ubuntu and OpenSUSE)
- sbt
- OpenCL drivers for your NVidia GPU
- NVidia cuda 10.0
- Recent version of cmake, g++.
- JVM version 10

A.3.4 Data sets

As a Dataset, we use the selection of matrices presented in the paper, available from SuiteSparse Matrix Collection. The artifact contains a script for fetching these automatically.

A.4 Installation

Compiling

First, build the DPIA compiler

Then, build the csuparse testing suite

```
1 > cd cusparse_spmv-master
2 > make
```

If there are any errors, please ensure you have cuda 10.0 installed in the location

```
/usr/local/cuda-10.0
```

If your version of cuda is located somewhere else, you will need to update the makefile INCLUDE and LINK variables.

Download the Datasets

```
1 > cd benchmark
2 > ./get.sh
```

This script will automatically download the matrices from the online repository, and do any pre-processing steps necessary for the next steps. This process might take quite a long time (approx 15 min on our machine)

A.5 Experiment workflow

To run the cusparse reference experiments, from the benchmark directory, run

```
> ./run_cusparse.sh
```

and to run our compiler's experiment,

```
1 > export LIFT_PLATFORM=N
2 > ./run_dpia.sh
```

Where *N* is the index of the GPU as an OpenCL platform. Through the run, the system will print to stdout various information. A crucial point is to check for the line

```
> [=====Device.cpp:80 XXXX INFO] Using device 
 `DEVICENAME` with id: N from platform 
 PLATFORM
```

Make sure DEVICENAME corresponds to your GPU. If not, please find the index and set it correctly as indicated in the previous step

A.6 Evaluation and expected result

In the paper, we present an evaluation measuring the runtimes of cusparse and of our spmv implementation on our compiler (dpia). In Step 3, we run the experiments and collected (part of) the runtimes. Next, a short explanation is given on how to read these results.

cusparse

The cusparse results can be found in the cusparse_spmv-master/results directory. One file is created for each matrix. The file countains the stout of the benchmark program. At first, there are many irrelevant lines. The part we are interested in is the last (massive) line.

This is a huge SQL query recording the results of the run into a database table. However, it's not necessary to actually have an SQL system and setupthe database: instead, simply look at the many data tuples. The first field of every tuple is the runtime of one execution in ms. So, on my system for example, an example tuple is

```
(0.266176, 'correct', 'cuSPARSE', -1, -1, 'michel
    ', 'GeForce GTX TITAN X', 'amazon0505',0,0,'
    RAW_RESULT', 'DOESNOTMATTER -2019-12-19T13
    :12+0000')
```

0.266176 is the ms runtime of the experiment. The GPU used, the name of te matrix, and other information is also recorded.

DPIA

The results generated by the scripts are appended to the result.csv file in the benchmark folder. Each line records the median result of a number of runs. Each line has the format:

```
MATRIX_FILE, NUM_ROWS, NUM_COLS, NNZ, LOCAL_SIZE, GLOBAL_SIZE, FORMAT, RUNTIME ms, DIFF
```

- MATRIX_FILE: Matrix file used
- NUM_ROWS, NUM_COLS and NNZ: statistics about he matrix
- LOCAL_SIZE and GLOBAL_SIZE: OpenCL parameters
- FORMAT: the type of matrix format used see below for more info
- RUNTIME: the median runtime in ms
- **DIFF**:the number of floating points in the result which differ from a gold sequential implementation (runs before the tests)

The format names are a different form the ones used in the paper. The "translation" is as follows

- csrTwoArr → Packed CSR
- lenTwoArr \mapsto Packed LIL
- csrThreeArr → Unpacked (Normal) CSR
- \bullet lenThreeArr \mapsto Unpacked LIL
- crsThreeArrSplits → The slightly more sophisticated implementation of csrThreeArr, which tries to be more efficient on a GPU. Used as the benchmark vs cusparse.

Expected Result

Having completed the steps above, you will have collected numbers for a number of Sparse Matrix Vector configurations generated by our DPIA compiler, together with the reference cusparse CSR SPmV implementation.

The expected result is for these numbers to conform to what is shown in the graphs of the evaluation section. In particular:

- Figure 6 should be verified by the relative speeds of csrTwoArr and lenTwoArr
- Figure 7 should be verified by the relative speeds of crsTwoArr and csrThreeArr
- Figure 8 should be verified by the speeds of csrThreeArrSplits and the cusparse reference implementation. Note the experiment as given is configured to show numbers for the overall single best configuration. For the per-matrix best, see experiment customization
- Figure 5 See experiment customization

For ease of comparison, we have included the folder from which all our plots are generated. That folder contains the data for the plots in a tabular csv format: it might be easier to look up the numbers there rather then inspecting the graphs.

Moreover, you can run the R script provided to gain some more insight on the data, or use it as a starting point for further manipulations of the results.

Allowable variation

We expect the specific numbers to vary somewhat with slightly different setups. This might be especially the case if a different NVidia GPU is used. We would consider the experiment successfully replicated if relative performances of the experiments shown are consistent with our findings.

A.7 Experiment customization

All modifications presented here are to be applied to the file at path:

The experiment as provided is not configured to generate the results of figure 5. This is because in the default setting, the Σ simplification optimisation is enabled: figure 5 shows the effect of this optimisation. To disable the optimisation, simply set line 21 to be

```
PrecomputeSums.enabled = false
```

Be advised that turning off this optimisation will result in very long runtimes (up to $10000 \times$ slower).

To fully reproduce figure 8, you will need to configure the experiment to run each version with multiple local sizes. To do this, change line 69 to be

```
val localSizes = Seq(8, 16, 32, 64, 128)
```

And for each matrix, use the fastest configuration for csrThree-ArrSplits. (Since the above step is only relevant for the csrThree-ArrSplits benchmark, you may want to comment out lines 123, 124, 165 and 167. This will disable the irrelvant versions and speed things up).

Acknowledgments

This work was supported by the Engineering and Physical Sciences Research Council (grant EP/L01503X/1), EPSRC Centre for Doctoral Training in Pervasive Parallelism at the University of Edinburgh, School of Informatics.

References

- [1] [n. d.]. SuiteSparse Matrix Collection. https://sparse.tamu.edu. Accessed: 1st Nov 2019.
- [2] Robert Atkey, Michel Steuwer, Sam Lindley, and Christophe Dubach. 2017. Strategy Preserving Compilation for Parallel Functional Code. CoRR abs/1710.08332 (2017).
- [3] Ana Bove, Peter Dybjer, and Ulf Norell. 2009. A brief overview of Agda–a functional language with dependent types. In *International Conference on Theorem Proving in Higher Order Logics*. Springer, 73–78.
- [4] Edwin Brady. 2013. Idris: general purpose programming with dependent types. In PLPV. ACM, 1–2.
- [5] Tianqi Chen, Thierry Moreau, Ziheng Jiang, Lianmin Zheng, Eddie Q. Yan, Haichen Shen, Meghan Cowan, Leyuan Wang, Yuwei Hu, Luis Ceze, Carlos Guestrin, and Arvind Krishnamurthy. 2018. TVM: An Automated End-to-End Optimizing Compiler for Deep Learning. In OSDI. USENIX Association, 578–594.
- [6] Stephen Chou, Fredrik Kjolstad, and Saman Amarasinghe. 2018. Format abstraction for sparse tensor algebra compilers. Proceedings of the ACM on Programming Languages 2, OOPSLA (2018), 123.
- [7] Robert Clifton-Everest, Trevor L. McDonell, Manuel M. T. Chakravarty, and Gabriele Keller. 2017. Streaming irregular arrays. In Proceedings of the 10th ACM SIGPLAN International Symposium on Haskell, Oxford, United Kingdom, September 7-8, 2017. 174–185.
- [8] Murray Cole. 1988. Algorithmic skeletons: a structured approach to the management of parallel computation. Ph.D. Dissertation. University of Edinburgh, UK.
- [9] Stephen Fitzpatrick, M Clint, and P Kilpatrick. 1995. The automated derivation of sparse implementations of numerical algorithms through program transformation. Technical Report. Tech. Rep. 1995/Apr-SF. MC. PLK, Dept. Comput. Sci., The Queen's University
- [10] Google et al. 2017. XLA (Accelerated Linear Algebra): domain-specific compiler for linear algebra that optimizes TensorFlow computations.
- [11] Troels Henriksen, Niels G. W. Serup, Martin Elsman, Fritz Henglein, and Cosmin E. Oancea. 2017. Futhark: purely functional GPUprogramming with nested parallelism and in-place array updates. In

- PLDI. ACM.
- [12] Fredrik Kjolstad, Shoaib Kamil, Stephen Chou, David Lugato, and Saman P. Amarasinghe. 2017. The tensor algebra compiler. PACMPL 1, OOPSLA (2017), 77:1–77:29.
- [13] Roland Leißa, Klaas Boesche, Sebastian Hack, Arsène Pérard-Gayot, Richard Membarth, Philipp Slusallek, André Müller, and Bertil Schmidt. 2018. AnyDSL: a partial evaluation framework for programming highperformance libraries. PACMPL 2, OOPSLA (2018), 119:1–119:30.
- [14] Conor McBride. 2004. Epigram: Practical Programming with Dependent Types. In Advanced Functional Programming (Lecture Notes in Computer Science), Vol. 3622. Springer, 130–170.
- [15] Trevor L. McDonell, Manuel M. T. Chakravarty, Gabriele Keller, and Ben Lippmeier. 2013. Optimising purely functional GPU programs. In ICFP. ACM.
- [16] Federico Pizzuti, Michel Steuwer, and Christophe Dubach. 2019. Position-dependent arrays and their application for high performance code generation. In Proceedings of the 8th ACM SIGPLAN International Workshop on Functional High-Performance and Numerical Computing, FHPNC@ICFP 2019, Berlin, Germany, August 18, 2019. 14–26.
- [17] Jonathan Ragan-Kelley, Connelly Barnes, Andrew Adams, Sylvain Paris, Frédo Durand, and Saman P. Amarasinghe. 2013. Halide: a language and compiler for optimizing parallelism, locality, and recomputation in image processing pipelines. In PLDI. ACM, 519–530.
- [18] Ivan Simecek, Daniel Langr, and Pavel Tvrdík. 2012. Space-efficient Sparse Matrix Storage Formats for Massively Parallel Systems. In 14th IEEE International Conference on High Performance Computing and Communication & 9th IEEE International Conference on Embedded Software and Systems, HPCC-ICESS 2012, Liverpool, United Kingdom, June 25-27, 2012. 54-60.
- [19] Michel Steuwer, Christian Fensch, Sam Lindley, and Christophe Dubach. 2015. Generating performance portable code using rewrite rules: from high-level functional expressions to high-performance OpenCL code. In *ICFP*. ACM, 205–217.
- [20] Michel Steuwer, Toomas Remmelg, and Christophe Dubach. 2017. Lift: a functional data-parallel IR for high-performance GPU code generation. In CGO. ACM, 74–85.
- [21] Arvind K. Sujeeth, Kevin J. Brown, HyoukJoong Lee, Tiark Rompf, Hassan Chafi, Martin Odersky, and Kunle Olukotun. 2014. Delite: A Compiler Architecture for Performance-Oriented Embedded Domain-Specific Languages. ACM Trans. Embedded Comput. Syst. 13, 4s (2014), 134:1–134:25